

Dr. V. M. Vanar

Principal

ANAND COMMERCE COLLEGE

(Managed by Shri Ramkrishna Seva Mandal)

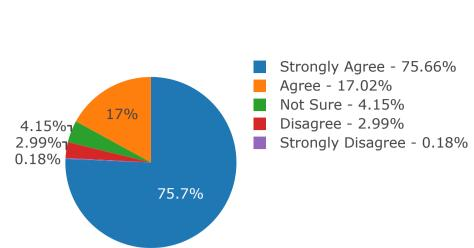
Opp. Town Hall. ANAND – 388 001. Gujarat State, India. Ph.: (02692) (O) 250769, 651559 NAAC RE-ACCREDITED 'B++' GRADE

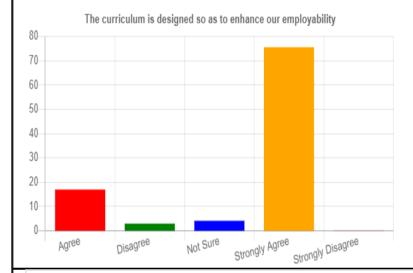
ISO 9001:2015

FEEDBACK REPORT OF STUDENTS 2022-23

Q: 1 The curriculum is designed so as to enhance our employability

All values are in percentage(%)



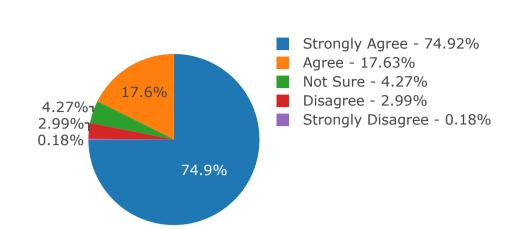


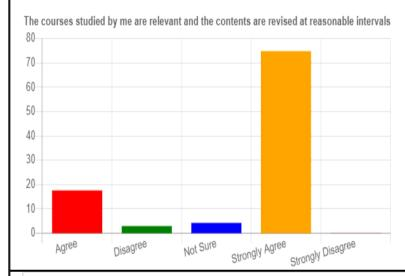
Ans	Total	Percentage
Agree	279	17.02%
Disagree	49	2.99%
Not Sure	68	4.15%
Strongly Agree	1240	75.66%
Strongly Disagree	3	0.18%



Q: 2 The courses studied by me are relevant and the contents are revised at reasonable intervals

All values are in percentage(%)



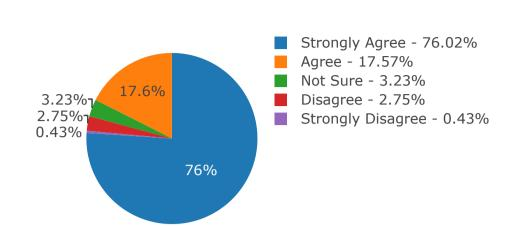


Ans	Total	Percentage
Agree	289	17.63%
Disagree	49	2.99%
Not Sure	70	4.27%
Strongly Agree	1228	74.92%
Strongly Disagree	3	0.18%

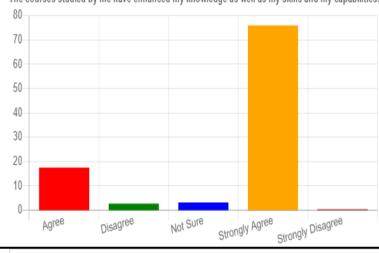


0: 3 The courses studied by me have enhanced my knowledge as well as my skills and my capabilities.

All values are in percentage(%)



The courses studied by me have enhanced my knowledge as well as my skills and my capabilities.

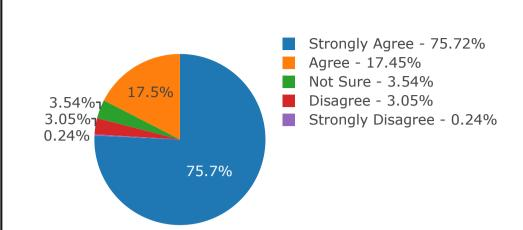


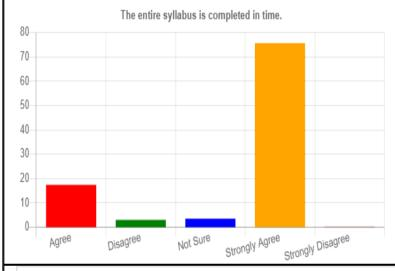
Ans	Total	Percentage
Agree	288	17.57%
Disagree	45	2.75%
Not Sure	53	3.23%
Strongly Agree	1246	76.02%
Strongly Disagree	7	0.43%



Q: 4 The entire syllabus is completed in time.

All values are in percentage(%)



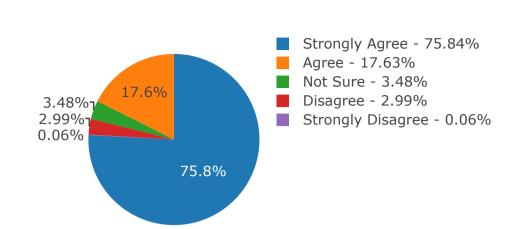


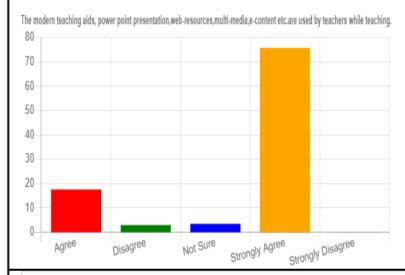
3.05%
3.05%
0.00 /6
3.54%
75.72%
0.24%



Q: 5 The modern teaching aids, power point presentation, web-resources, multi-media, e-content etc. are used by teachers while teaching.

All values are in percentage(%)



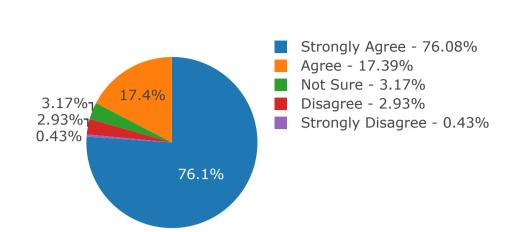


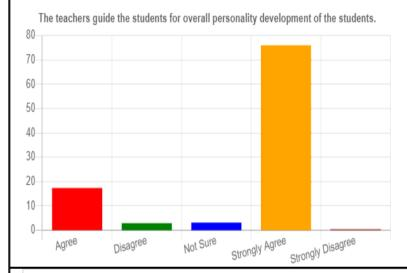
Ans	Total	Percentage
Agree	289	17.63%
Disagree	49	2.99%
Not Sure	57	3.48%
Strongly Agree	1243	75.84%
Strongly Disagree	1	0.06%



Q: 6 The teachers guide the students for overall personality development of the students.

All values are in percentage(%)



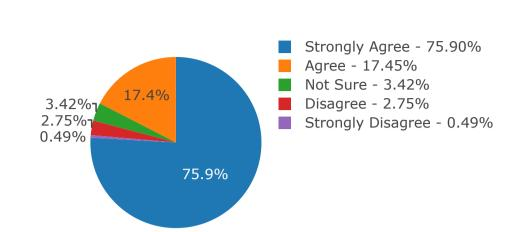


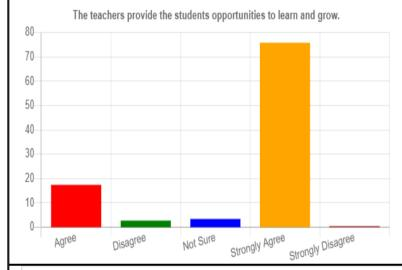
Ans	Total	Percentage
Agree	285	17.39%
Disagree	48	2.93%
Not Sure	52	3.17%
Strongly Agree	1247	76.08%
Strongly Disagree	7	0.43%



0: 7 The teachers provide the students opportunities to learn and grow.

All values are in percentage(%)



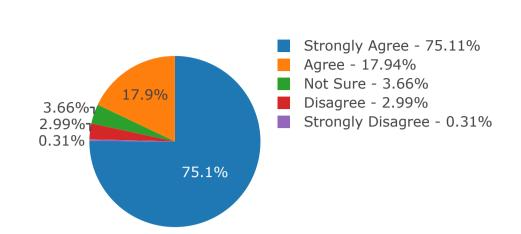


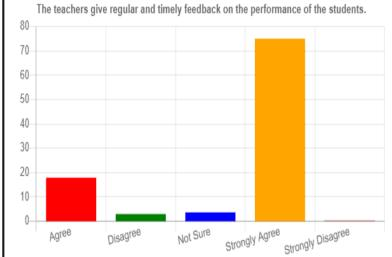
	Ans	Total	Percentage
	Agree	286	17.45%
	Disagree	45	2.75%
	Not Sure	56	3.42%
	Strongly Agree	1244	75.90%
	Strongly Disagree	8	0.49%
l			



Q: 8 The teachers give regular and timely feedback on the performance of the students.

All values are in percentage(%)



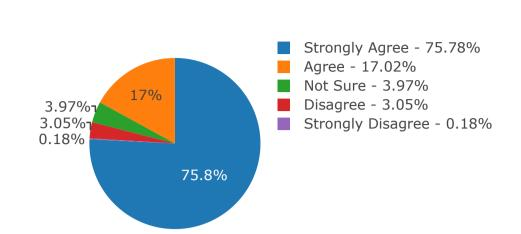


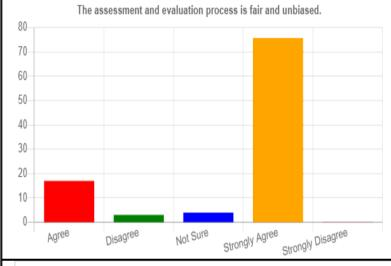
Ans	Total	Percentage
Agree	294	17.94%
Disagree	49	2.99%
Not Sure	60	3.66%
Strongly Agree	1231	75.11%
Strongly Disagree	5	0.31%



0: 9 The assessment and evaluation process is fair and unbiased.

All values are in percentage(%)



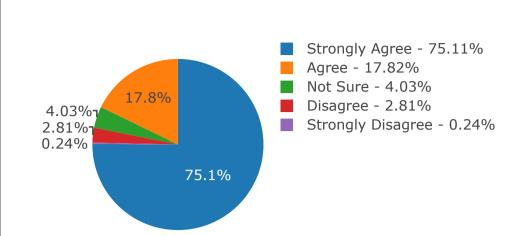


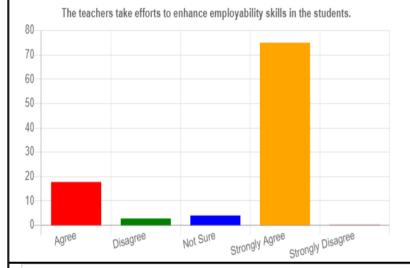
Ans	Total	Percentage
Agree	279	17.02%
Disagree	50	3.05%
Not Sure	65	3.97%
Strongly Agree	1242	75.78%
Strongly Disagree	3	0.18%
Strongly Disagree	3	0.18%



0: 10 The teachers take efforts to enhance employability skills in the students.

All values are in percentage(%)



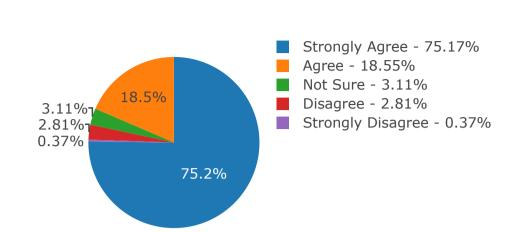


Ans	Total	Percentage
Agree	292	17.82%
Disagree	46	2.81%
Not Sure	66	4.03%
Strongly Agree	1231	75.11%
Strongly Disagree	4	0.24%

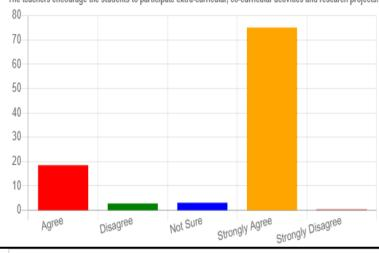


0: 11 The teachers encourage the students to participate extra-curricular, co-curricular activities and research projects.

All values are in percentage(%)



The teachers encourage the students to participate extra-curricular, co-curricular activities and research projects.

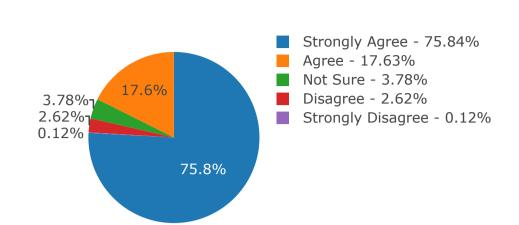


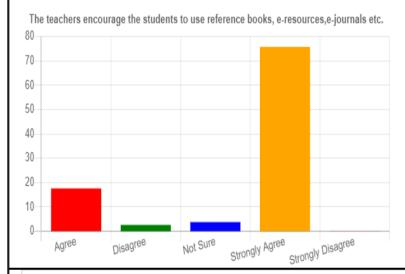
	Ans	Total	Percentage
	Agree	304	18.55%
	Disagree	46	2.81%
	Not Sure	51	3.11%
	Strongly Agree	1232	75.17%
	Strongly Disagree	6	0.37%



0: 12 The teachers encourage the students to use reference books, e-resources,e-journals etc.

All values are in percentage(%)



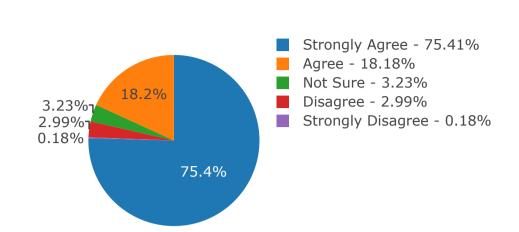


Ans	Total	Percentage
Agree	289	17.63%
Disagree	43	2.62%
Not Sure	62	3.78%
Strongly Agree	1243	75.84%
Strongly Disagree	2	0.12%

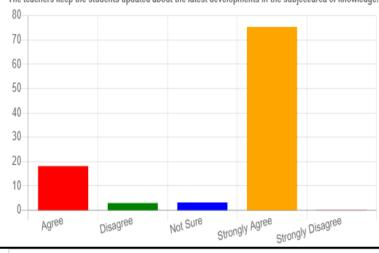


0: 13 The teachers keep the students updated about the latest developments in the subject/area of knowledge.

All values are in percentage(%)



The teachers keep the students updated about the latest developments in the subject/area of knowledge.

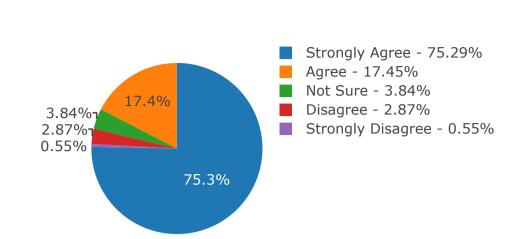


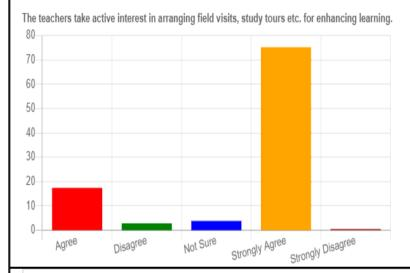
Ans	Total	Percentage		
Agree	298	18.18%		
Disagree	49	2.99%		
Not Sure	53	3.23%		
Strongly Agree	1236	75.41%		
Strongly Disagree	3	0.18%		



Q: 14 The teachers take active interest in arranging field visits, study tours etc. for enhancing learning.

All values are in percentage(%)



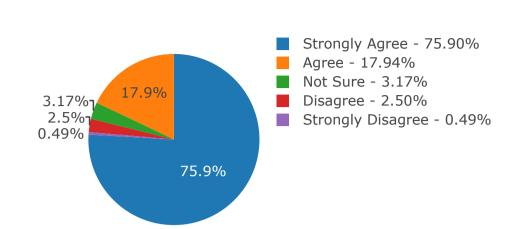


Total	Percentage
286	17.45%
47	2.87%
63	3.84%
1234	75.29%
9	0.55%
	286 47 63 1234



Q: 15 The teachers usually do the necessary follow-up with a task assigned to their mentee.

All values are in percentage(%)



The teachers usually do the necessary follow-up with a task assigned to their mentee.

80

70

60

50

40

30

20

10

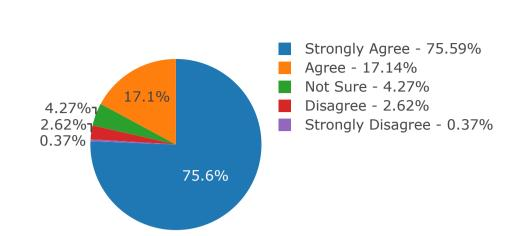
Agree Disagree Not Sure Strongly Agree Chronaly Disagree

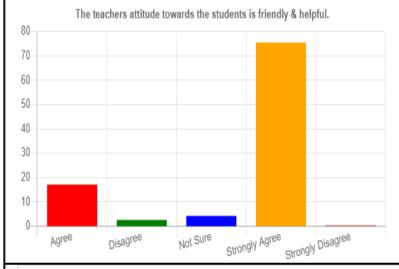
Ans	Total	Percentage		
Agree	294	17.94%		
Disagree	41	2.50%		
Not Sure	52	3.17%		
Strongly Agree	1244	75.90%		
Strongly Disagree	8	0.49%		



0: 16 The teachers attitude towards the students is friendly & helpful.

All values are in percentage(%)



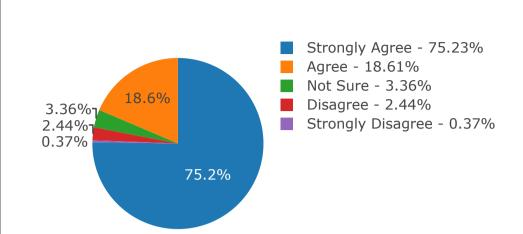


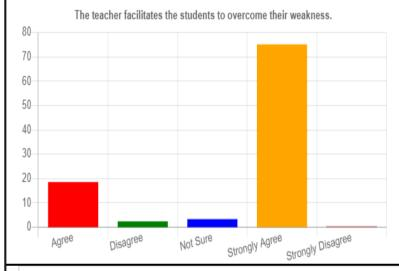
Ans	Total	Percentage		
Agree	281	17.14%		
Disagree	43	2.62%		
Not Sure	70	4.27%		
Strongly Agree	1239	75.59%		
Strongly Disagree	6	0.37%		



Q: 17 The teacher facilitates the students to overcome their weakness.

All values are in percentage(%)



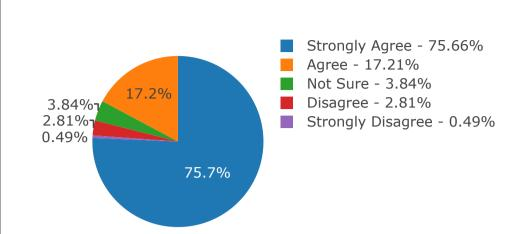


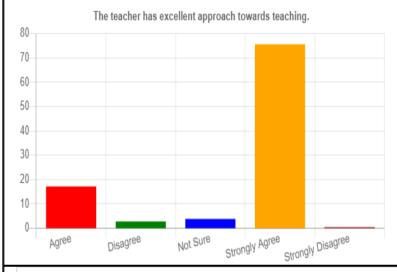
Ans	Total	Percentage
Agree	305	18.61%
Disagree	40	2.44%
Not Sure	55	3.36%
Strongly Agree	1233	75.23%
Strongly Disagree	6	0.37%
Strongly Disagree	6	0.37%



0: 18 The teacher has excellent approach towards teaching.

All values are in percentage(%)





Ans	Total	Percentage			
Agree	282	17.21%			
Disagree	46	2.81%			
Not Sure	63	3.84%			
Strongly Agree	1240	75.66%			
Strongly Disagree	8	0.49%			



#	Questions		Strongly Agree		Agree		Sure	Disagree		Strongly Disagree	
			Per	Ans	Per	Ans	Per	Ans	Per	Ans	Per
1	The curriculum is designed so as to enhance our employability	1240	75.66%	279	17.02%	68	4.15%	49	2.99%	3	0.18%
2	The courses studied by me are relevant and the contents are revised at reasonable intervals	1228	74.92%	289	17.63%	70	4.27%	49	2.99%	3	0.18%
3	The courses studied by me have enhanced my knowledge as well as my skills and my capabilities.	1246	76.02%	288	17.57%	53	3.23%	45	2.75%	7	0.43%
4	The entire syllabus is completed in time.	1241	75.72%	286	17.45%	58	3.54%	50	3.05%	4	0.24%
5	The modern teaching aids, power point presentation,web-resources,multi-media,e-content etc.are used by teachers while teaching.	1243	75.84%	289	17.63%	57	3.48%	49	2.99%	1	0.06%
6	The teachers guide the students for overall personality development of the students.	1247	76.08%	285	17.39%	52	3.17%	48	2.93%	7	0.43%
7	The teachers provide the students opportunities to learn and grow.	1244	75.90%	286	17.45%	56	3.42%	45	2.75%	8	0.49%
8	The teachers give regular and timely feedback on the performance of the students.	1231	75.11%	294	17.94%	60	3.66%	49	2.99%	5	0.31%
9	The assessment and evaluation process is fair and unbiased.	1242	75.78%	279	17.02%	65	3.97%	50	3.05%	3	0.18%
10	The teachers take efforts to enhance employability skills in the students.	1231	75.11%	292	17.82%	66	4.03%	46	2.81%	4	0.24%
11	The teachers encourage the students to participate extra-curricular, co-curricular activities and research projects.	1232	75.17%	304	18.55%	51	3.11%	46	2.81%	6	0.37%
12	The teachers encourage the students to use reference books, e-resources,e-journals etc.	1243	75.84%	289	17.63%	62	3.78%	43	2.62%	2	0.12%
13	The teachers keep the students updated about the latest developments in the subject/area of knowledge.	1236	75.41%	298	18.18%	53	3.23%	49	2.99%	3	0.18%
14	The teachers take active interest in arranging field visits, study tours etc. for enhancing learning.	1234	75.29%	286	17.45%	63	3.84%	47	2.87%	9	0.55%
15	The teachers usually do the necessary follow-up with a task assigned to their mentee.	1244	75.90%	294	17.94%	52	3.17%	41	2.50%	8	0.49%
16	The teachers attitude towards the students is friendly & helpful.	1239	75.59%	281	17.14%	70	4.27%	43	2.62%	6	0.37%
17	The teacher facilitates the students to overcome their weakness.	1233	75.23%	305	18.61%	55	3.36%	40	2.44%	6	0.37%
18	The teacher has excellent approach towards teaching.	1240	75.66%	282	17.21%	63	3.84%	46	2.81%	8	0.49%

