

## ANAND COMMERCE COLLEGE

### (Managed by Shri Ramkrishna Seva Mandal)

Opp. Town Hall. ANAND – 388 001. Gujarat State, India. Ph.: (02692) (O) 250769, 651559 NAAC RE-ACCREDITED 'B++' GRADE

ISO 9001:2015

Dr. V. M. Vanar Principal

FEEDBACK REPORT OF PARENTS

2022-23

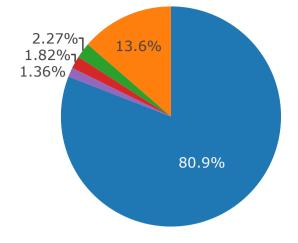
# Q: Admission procedure All values are in percentage(%) 2.27% 1.82% 1.36% Admi



4 - 13.64% 3 - 2.27%

2 - 1.82%

1 - 1.36%



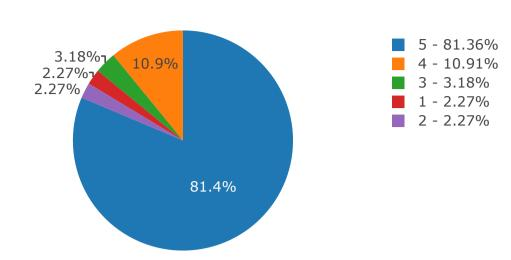
# Admission procedure 90 80 70 60 50 40 30 20 1 2 3 4 5

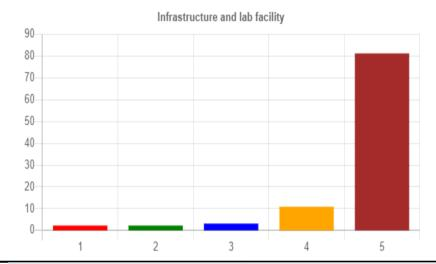
Total	Percentage
3	1.36%
4	1.82%
5	2.27%
30	13.64%
178	80.91%
	<ul><li>3</li><li>4</li><li>5</li><li>30</li></ul>



### Q: Infrastructure and lab facility

All values are in percentage(%)



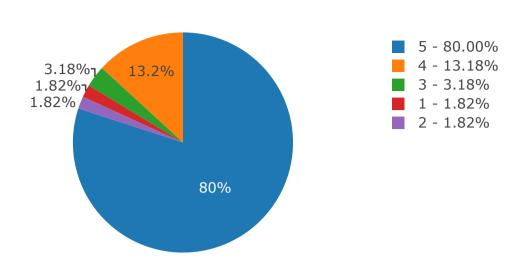


Total	Percentage
5	2.27%
5	2.27%
7	3.18%
24	10.91%
79	81.36%
5 7 24	

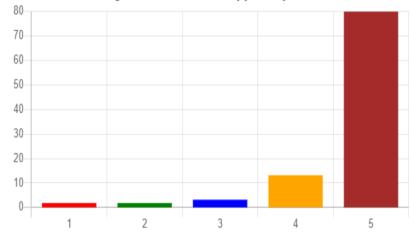


### Q: College Environment observed by you and your Ward

All values are in percentage(%)







Total	Percentage
4	1.82%
4	1.82%
7	3.18%
29	13.18%
176	80.00%
	<ul><li>4</li><li>4</li><li>7</li><li>29</li></ul>

TWAND TO

# Q: Library All values are in percentage(%) 5 - 79.55% 12.3% 4 - 12.27% 4.55% 1 - 4.55% 2.27% 3 - 2.27% 1.36% 2 - 1.36% 79.5% Library 80 70-60 50 40 30-

4

5

20-10-

2

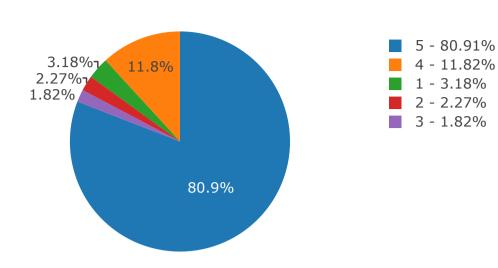
3

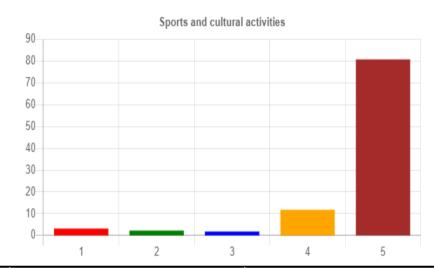
Total	Percentage
10	4.55%
3	1.36%
5	2.27%
27	12.27%
175	79.55%
	10 3 5 27



### 0: Sports and cultural activities

All values are in percentage(%)



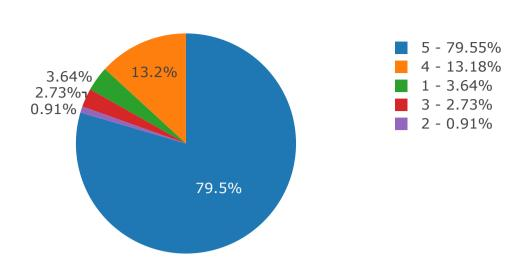


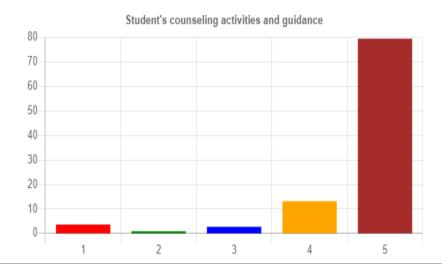
Ans	Total	Percentage
1	7	3.18%
2	5	2.27%
3	4	1.82%
4	26	11.82%
5	178	80.91%



### Q: Student's counseling activities and guidance

All values are in percentage(%)



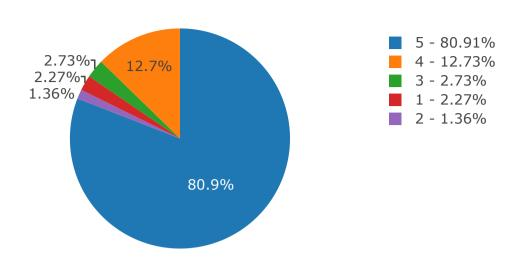


Ans	Total	Percentage
1	8	3.64%
2	2	0.91%
3	6	2.73%
4	29	13.18%
5	175	79.55%

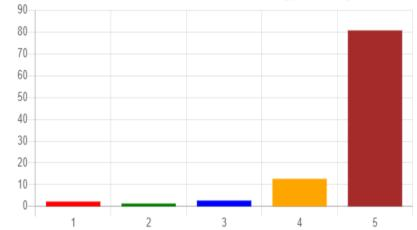


### Q: Use of Information and communication technology in the college

All values are in percentage(%)







Ans	Total	Percentage
1	5	2.27%
2	3	1.36%
3	6	2.73%
4	28	12.73%
5	178	80.91%



Ans	Total	Percentage
1	9	4.09%
2	2	0.91%
3	6	2.73%
4	26	11.82%
5	177	80.45%

Q: Academic Discipline (i.e timely conduct of lectures, practicals and related activities) observed by the college

All values are in percentage(%)



Ans	Total	Percentage
1	11	5.00%
2	2	0.91%
3	7	3.18%
4	24	10.91%
5	176	80.00%

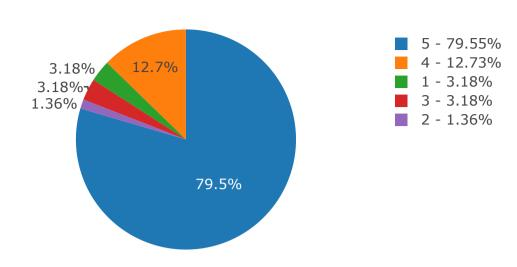
Q: Improvement in soft skills, knowledge, ethics, morality, observed by you in your ward while studying in college

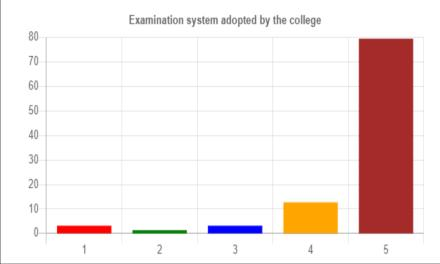
All values are in percentage(%)



### Q: Examination system adopted by the college

All values are in percentage(%)



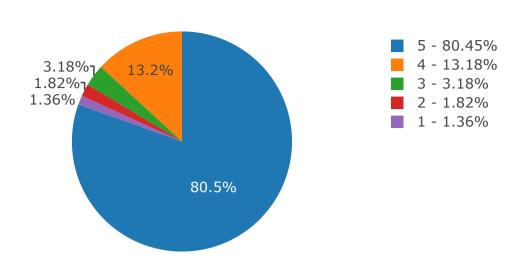


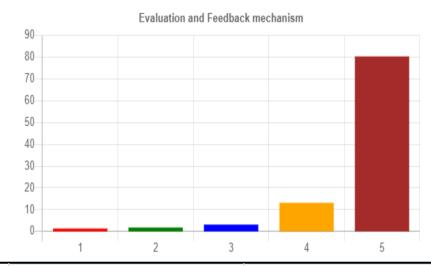
Ans	Total	Percentage
1	7	3.18%
2	3	1.36%
3	7	3.18%
4	28	12.73%
5	175	79.55%



### Q: Evaluation and Feedback mechanism

All values are in percentage(%)





Ans	Total	Percentage
1	3	1.36%
2	4	1.82%
3	7	3.18%
4	29	13.18%
5	177	80.45%



# Q: Placements All values are in percentage(%) 5 - 80.00% 3.18% 11.4% 4 - 11.36% 3.18% 1 - 3.18% 2.27% 3 - 3.18% 2 - 2.27% 80% Placements 80 70-60 50 40 30-

4

3

5

20-10-

2

Total	Percentage
7	3.18%
5	2.27%
7	3.18%
25	11.36%
176	80.00%
	<ul><li>7</li><li>5</li><li>7</li><li>25</li></ul>



Questions	5	5			2		3		4	
	Ans	Per	Ans	Per	Ans	Per	Ans	Per	Ans	Per
Admission procedure	178	80.91%	3	1.36%	4	1.82%	5	2.27%	30	13.64%
Infrastructure and lab facility	179	81.36%	5	2.27%	5	2.27%	7	3.18%	24	10.91%
College Environment observed by you and your Ward	176	80.00%	4	1.82%	4	1.82%	7	3.18%	29	13.18%
Library	175	79.55%	10	4.55%	3	1.36%	5	2.27%	27	12.27%
Sports and cultural activities	178	80.91%	7	3.18%	5	2.27%	4	1.82%	26	11.82%
Student's counseling activities and guidance	175	79.55%	8	3.64%	2	0.91%	6	2.73%	29	13.18%
Use of Information and communication technology in the college	178	80.91%	5	2.27%	3	1.36%	6	2.73%	28	12.73%
Academic Discipline (i.e timely conduct of lectures, practicals and related activities) observed by the college	177	80.45%	9	4.09%	2	0.91%	6	2.73%	26	11.82%
Improvement in soft skills, knowledge, ethics, morality, observed by you in your ward while studying in college	176	80.00%	11	5.00%	2	0.91%	7	3.18%	24	10.91%
Examination system adopted by the college	175	79.55%	7	3.18%	3	1.36%	7	3.18%	28	12.73%
Evaluation and Feedback mechanism	177	80.45%	3	1.36%	4	1.82%	7	3.18%	29	13.18%
Placements	176	80.00%	7	3.18%	5	2.27%	7	3.18%	25	11.36%
Total	2120	)	79		42	-	74	-	325	

