

Dr. V. M. Vanar

**Principal** 

# ANAND COMMERCE COLLEGE

# (Managed by Shri Ramkrishna Seva Mandal)

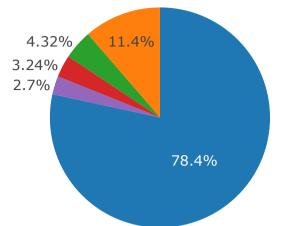
Opp. Town Hall. ANAND – 388 001. Gujarat State, India. Ph.: (02692) (O) 250769, 651559 NAAC RE-ACCREDITED 'B++' GRADE

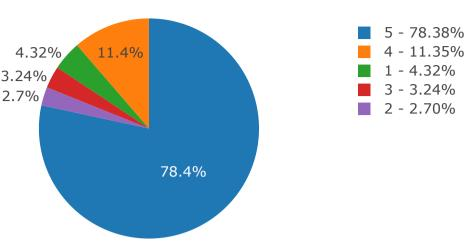
ISO 9001:2015

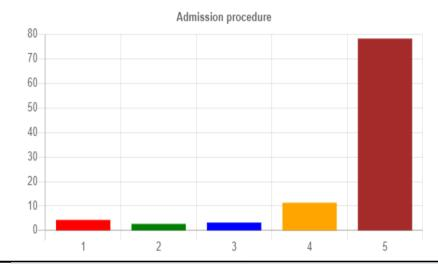
\_\_\_\_\_\_

FEEDBACK REPORT OF PARENTS 2020-21

# Q: Admission procedure All values are in percentage(%)





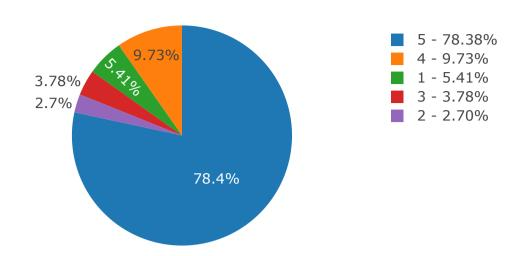


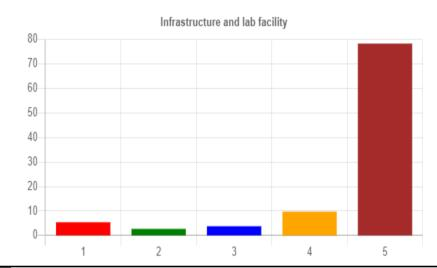
Ans	Total	Percentage
1	8	4.32%
2	5	2.70%
3	6	3.24%
4	21	11.35%
5	145	78.38%



# Q: Infrastructure and lab facility

All values are in percentage(%)





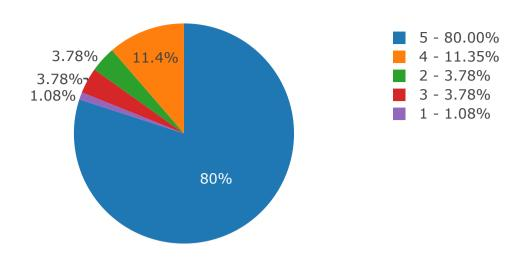
Ans	Total	Percentage
1	10	5.41%
2	5	2.70%
3	7	3.78%
4	18	9.73%
5	145	78.38%



# Q: College Environment observed by you and your Ward

All values are in percentage(%)

80-70-60-50-40-30-20-10-





3

2

4

5

Ans	Total	Percentage
1	2	1.08%
2	7	3.78%
3	7	3.78%
4	21	11.35%
5	148	80.00%



# Q: Library All values are in percentage(%) 5 - 79.46% 4.32% 10.3% 4 - 10.27% 3.24% 3 - 4.32% 2.7% 1 - 3.24% 2 - 2.70% 79.5% Library 80 70-60 50 40 30-20-

4

5

10-

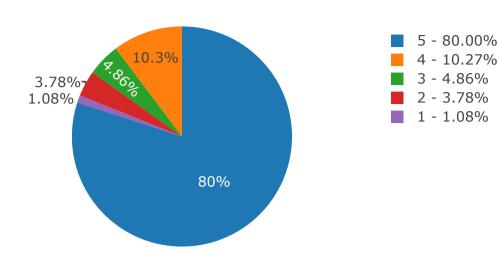
2

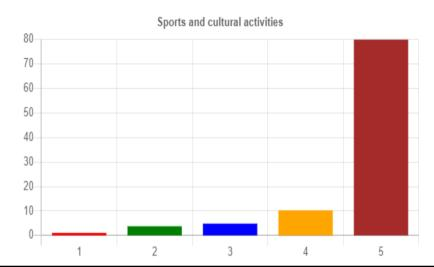
3

3.24%
2.70%
4.32%
10.27%
79.46%



# Q: Sports and cultural activities All values are in percentage(%)



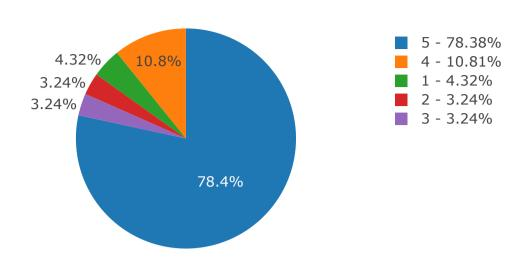


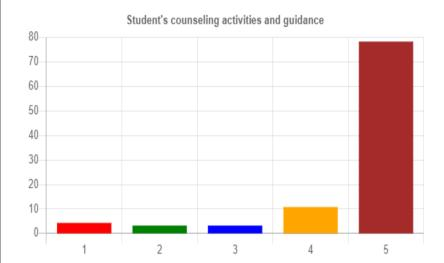
Ans	Total	Percentage
1	2	1.08%
2	7	3.78%
3	9	4.86%
4	19	10.27%
5	148	80.00%



# Q: Student's counseling activities and guidance

All values are in percentage(%)





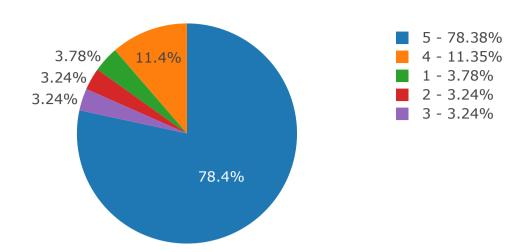
Total	Percentage
8	4.32%
6	3.24%
6	3.24%
20	10.81%
145	78.38%
	8 6 6 20



# Q: Use of Information and communication technology in the college

All values are in percentage(%)

80-70-60-50-40-30-20-10-





3

4

5

2

Ans	Total	Percentage
1	7	3.78%
2	6	3.24%
3	6	3.24%
4	21	11.35%
5	145	78.38%

THAND TO

Ans	Total	Percentage
1	7	3.78%
2	7	3.78%
3	6	3.24%
4	18	9.73%
5	147	79.46%

Q: Academic Discipline (i.e timely conduct of lectures, practicals and related activities) observed by the college

All values are in percentage(%)



Ans	Total	Percentage
1	12	6.49%
2	4	2.16%
3	6	3.24%
4	18	9.73%
5	145	78.38%

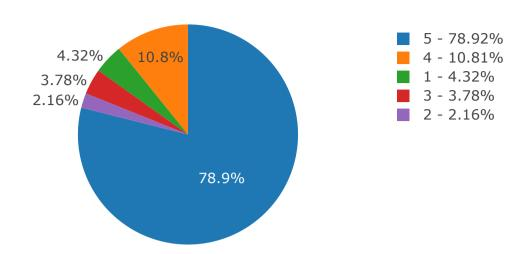
Q: Improvement in soft skills, knowledge, ethics, morality, observed by you in your ward while studying in college

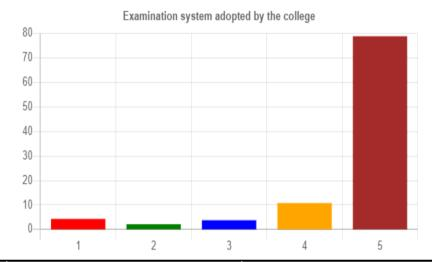
All values are in percentage(%)



# Q: Examination system adopted by the college

All values are in percentage(%)



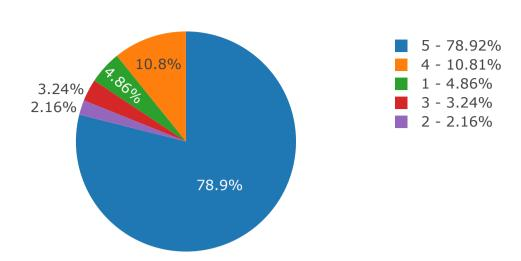


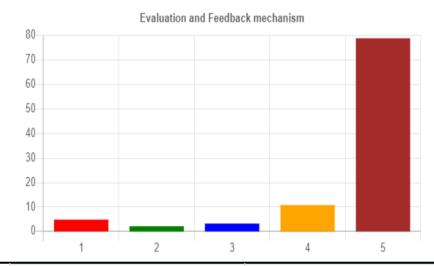
Ans	Total	Percentage
1	8	4.32%
2	4	2.16%
3	7	3.78%
4	20	10.81%
5	146	78.92%



### Q: Evaluation and Feedback mechanism

All values are in percentage(%)





Ans	Total	Percentage
1	9	4.86%
2	4	2.16%
3	6	3.24%
4	20	10.81%
5	146	78.92%

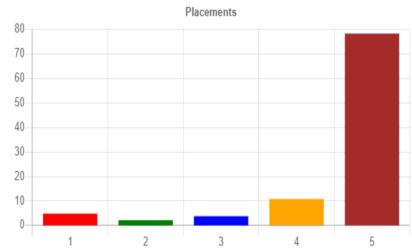


# Q: Placements All values are in percentage(%) 3.78% 2.16%





78.4%



Ans	Total	Percentage
1	9	4.86%
2	4	2.16%
3	7	3.78%
4	20	10.81%
5	145	78.38%



Questions	5	5		2		4		1		3	
	Ans	Per	Ans	Per	Ans	Per	Ans	Per	Ans	Per	
Admission procedure	145	78.38%	5	2.70%	21	11.35%	8	4.32%	6	3.24%	
Infrastructure and lab facility	145	78.38%	5	2.70%	18	9.73%	10	5.41%	7	3.78%	
College Environment observed by you and your Ward	148	80.00%	7	3.78%	21	11.35%	2	1.08%	7	3.78%	
Library	147	79.46%	5	2.70%	19	10.27%	6	3.24%	8	4.32%	
Sports and cultural activities	148	80.00%	7	3.78%	19	10.27%	2	1.08%	9	4.86%	
Student's counseling activities and guidance	145	78.38%	6	3.24%	20	10.81%	8	4.32%	6	3.24%	
Use of Information and communication technology in the college	145	78.38%	6	3.24%	21	11.35%	7	3.78%	6	3.24%	
Academic Discipline (i.e timely conduct of lectures, practicals and related activities) observed by the college	147	79.46%	7	3.78%	18	9.73%	7	3.78%	6	3.24%	
Improvement in soft skills, knowledge, ethics, morality, observed by you in your ward while studying in college	145	78.38%	4	2.16%	18	9.73%	12	6.49%	6	3.24%	
Examination system adopted by the college	146	78.92%	4	2.16%	20	10.81%	8	4.32%	7	3.78%	
Evaluation and Feedback mechanism	146	78.92%	4	2.16%	20	10.81%	9	4.86%	6	3.24%	
Placements	145	78.38%	4	2.16%	20	10.81%	9	4.86%	7	3.78%	
Total	1752	2	64		235	-	88		81		

