

# ANAND COMMERCE COLLEGE

### (Managed by Shri Ramkrishna Seva Mandal)

Opp. Town Hall. ANAND – 388 001. Gujarat State, India. Ph.: (02692) (O) 250769, 651559 NAAC RE-ACCREDITED 'B++' GRADE

ISO 9001:2015

Dr. V. M. Vanar Principal

\_\_\_\_\_

FEEDBACK REPORT OF PARENTS 2018-19

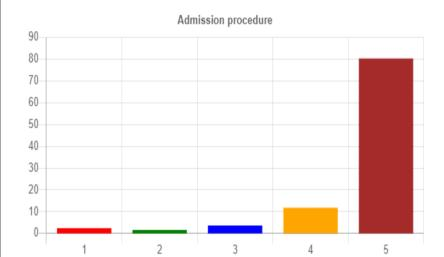
# Q: Admission procedure All values are in percentage(%)



4 - 11.84% 3 - 3.67%

1 - 2.45% 2 - 1.63%





3.67%

2.45%

1.63%

11.8%

Ans	Total	Percentage
1	6	2.45%
2	4	1.63%
3	9	3.67%
4	29	11.84%
5	197	80.41%



### Q: Infrastructure and lab facility All values are in percentage(%) 5 - 80.41% 3.67% 11.4% 4 - 11.43% 2.45% 1 - 3.67% 2.04% 3 - 2.45% 2 - 2.04% 80.4% Infrastructure and lab facility 90 80-70-60 50 40 30-

20-10-

2

3

4

5

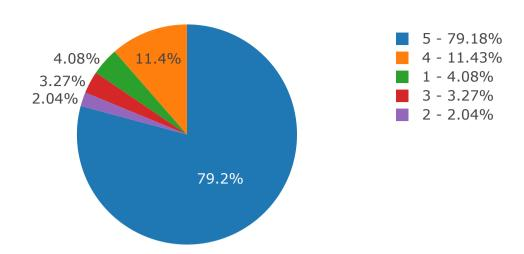
Ans	Total	Percentage
1	9	3.67%
2	5	2.04%
3	6	2.45%
4	28	11.43%
5	197	80.41%



### Q: College Environment observed by you and your Ward

All values are in percentage(%)

80-70-60-50-40-30-20-10-





3

2

4

5

Ans	Total	Percentage
1	10	4.08%
2	5	2.04%
3	8	3.27%
4	28	11.43%
5	194	79.18%



# Q: Library All values are in percentage(%) 5 - 79.18% 4.08% 11% 4 - 11.02% 3.27% 1 - 4.08% 2.45% 2 - 3.27% 3 - 2.45% 79.2% Library 80 70-60 50 40 30-20-

4

5

10-

2

3

Total	Percentage
10	4.08%
8	3.27%
6	2.45%
27	11.02%
194	79.18%
	10 8 6 27



# Q: Sports and cultural activities All values are in percentage(%)



4 - 11.02% 2 - 3.27%

3 - 3.27%

1 - 2.45%



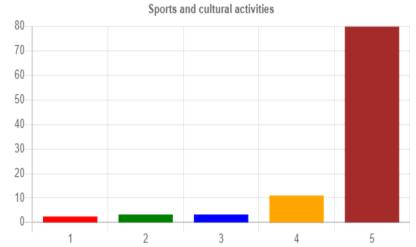
3.27%

3.27%

2.45%

11%

80%

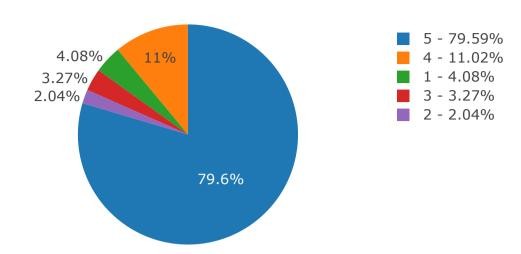


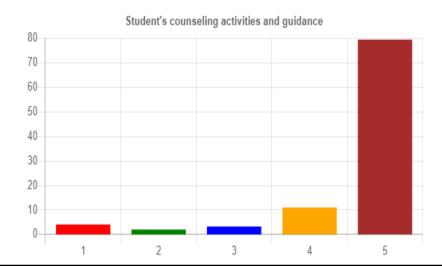
Total	Percentage
6	2.45%
8	3.27%
8	3.27%
27	11.02%
196	80.00%
	6 8 8 27



### Q: Student's counseling activities and guidance

All values are in percentage(%)



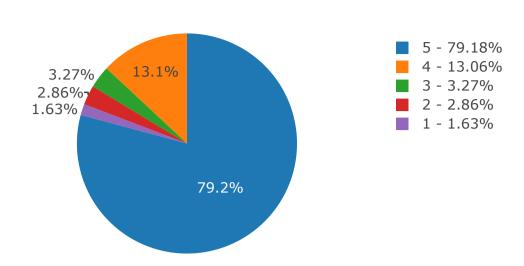


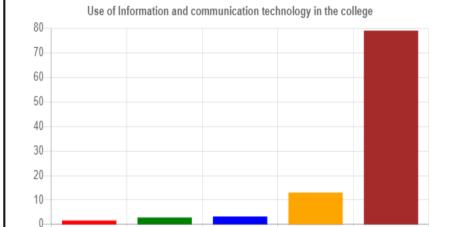
Total	Percentage
10	4.08%
5	2.04%
8	3.27%
27	11.02%
195	79.59%
	10 5 8 27



### Q: Use of Information and communication technology in the college

All values are in percentage(%)





3

4

5

2

Total	Percentage
4	1.63%
7	2.86%
8	3.27%
32	13.06%
194	79.18%
	<ul><li>4</li><li>7</li><li>8</li><li>32</li></ul>



Ans	Total	Percentage
1	2	0.82%
2	7	2.86%
3	9	3.67%
4	30	12.24%
5	197	80.41%

Q: Academic Discipline (i.e timely conduct of lectures, practicals and related activities) observed by the college

All values are in percentage(%)



Ans	Total	Percentage
1	3	1.22%
2	8	3.27%
3	10	4.08%
4	30	12.24%
5	194	79.18%

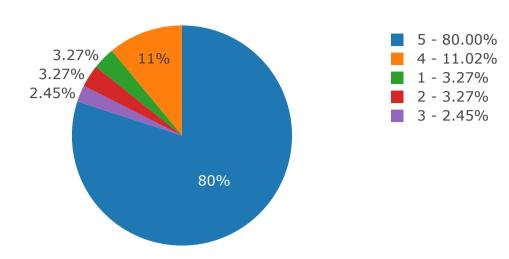
Q: Improvement in soft skills, knowledge, ethics, morality, observed by you in your ward while studying in college

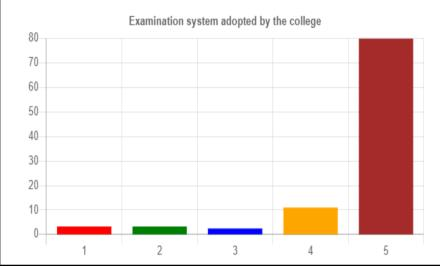
All values are in percentage(%)



### Q: Examination system adopted by the college

All values are in percentage(%)



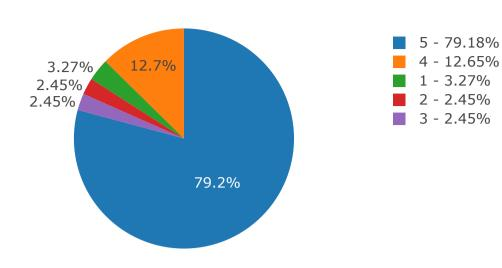


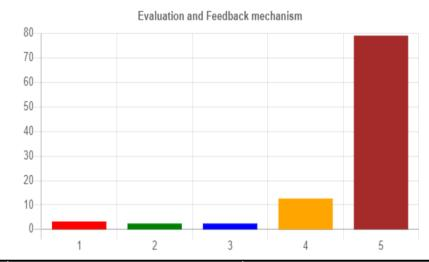
Total	Percentage
8	3.27%
8	3.27%
6	2.45%
27	11.02%
196	80.00%
	<ul><li>8</li><li>8</li><li>6</li><li>27</li></ul>



#### Q: Evaluation and Feedback mechanism

All values are in percentage(%)





Ans	Total	Percentage
1	8	3.27%
2	6	2.45%
3	6	2.45%
4	31	12.65%
5	194	79.18%



# Q: Placements All values are in percentage(%) 5 - 80.00% 3.67% 11.4% 4 - 11.43% 2.86% 1 - 3.67% 2.04% 3 - 2.86% 2 - 2.04% 80% Placements 80 70-60 50 40 30-

4

3

5

20-10-

2

Total	Percentage
9	3.67%
5	2.04%
7	2.86%
28	11.43%
196	80.00%
	9 5 7 28



Questions	5	5		2		1		4		3	
	Ans	Per	Ans	Per	Ans	Per	Ans	Per	Ans	Per	
Admission procedure	197	80.41%	4	1.63%	6	2.45%	29	11.84%	9	3.67%	
Infrastructure and lab facility	197	80.41%	5	2.04%	9	3.67%	28	11.43%	6	2.45%	
College Environment observed by you and your Ward	194	79.18%	5	2.04%	10	4.08%	28	11.43%	8	3.27%	
Library	194	79.18%	8	3.27%	10	4.08%	27	11.02%	6	2.45%	
Sports and cultural activities	196	80.00%	8	3.27%	6	2.45%	27	11.02%	8	3.27%	
Student's counseling activities and guidance	195	79.59%	5	2.04%	10	4.08%	27	11.02%	8	3.27%	
Use of Information and communication technology in the college	194	79.18%	7	2.86%	4	1.63%	32	13.06%	8	3.27%	
Academic Discipline (i.e timely conduct of lectures, practicals and related activities) observed by the college	197	80.41%	7	2.86%	2	0.82%	30	12.24%	9	3.67%	
Improvement in soft skills, knowledge, ethics, morality, observed by you in your ward while studying in college	194	79.18%	8	3.27%	3	1.22%	30	12.24%	10	4.08%	
Examination system adopted by the college	196	80.00%	8	3.27%	8	3.27%	27	11.02%	6	2.45%	
Evaluation and Feedback mechanism	194	79.18%	6	2.45%	8	3.27%	31	12.65%	6	2.45%	
Placements	196	80.00%	5	2.04%	9	3.67%	28	11.43%	7	2.86%	
Total	234	4	76		85		344	+	91		

