

Dr. V. M. Vanar

Principal

ANAND COMMERCE COLLEGE

(Managed by Shri Ramkrishna Seva Mandal)

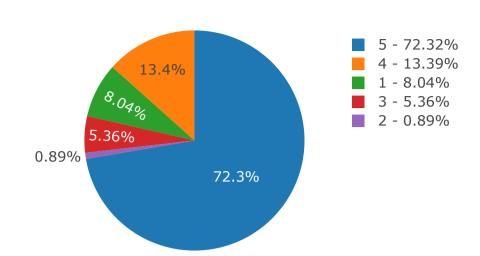
Opp. Town Hall. ANAND – 388 001. Gujarat State, India. Ph.: (02692) (O) 250769, 651559 NAAC RE-ACCREDITED 'B++' GRADE

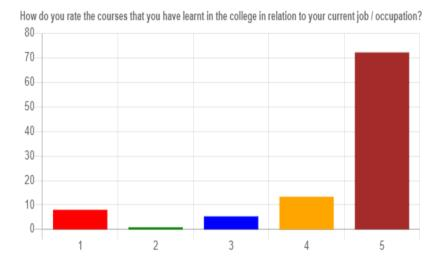
ISO 9001:2015

FEEDBACK REPORT OF ALUMNI 2019-20

0: How do you rate the courses that you have learnt in the college in relation to your current job / occupation?

All values are in percentage(%)



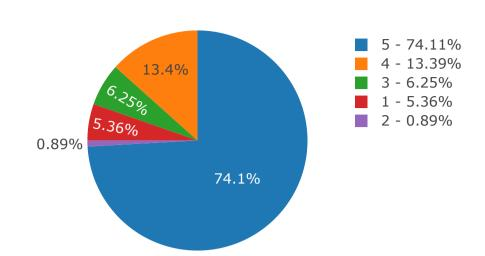


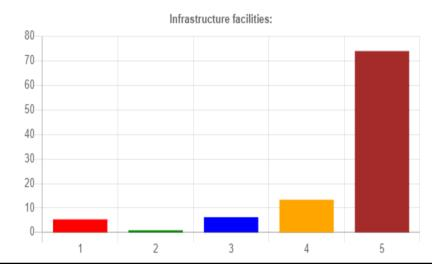
Ans	Total	Percentage
1	9	8.04
2	1	0.89
3	6	5.36
4	15	13.39
5	81	72.32



Q: Infrastructure facilities:

All values are in percentage(%)



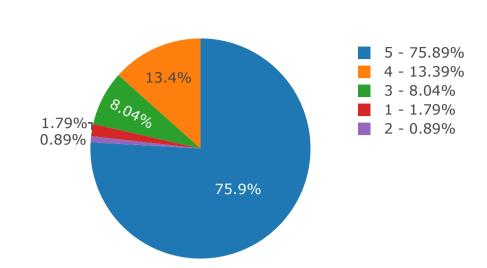


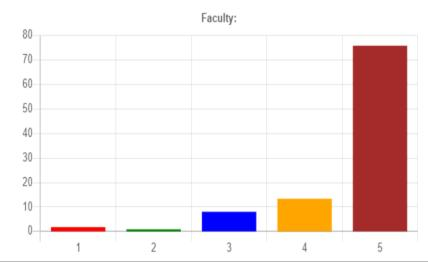
Ans	Total	Percentage
1	6	5.36
2	1	0.89
3	7	6.25
4	15	13.39
5	83	74.11



Q: Faculty:

All values are in percentage(%)



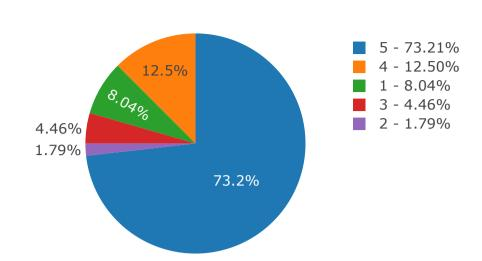


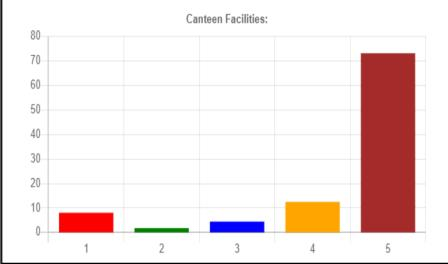
Ans	Total	Percentage
1	2	1.79
2	1	0.89
3	9	8.04
4	15	13.39
5	85	75.89



Q: Canteen Facilities:

All values are in percentage(%)



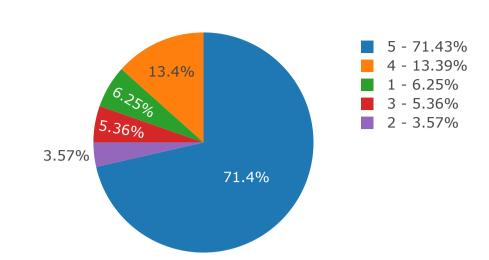


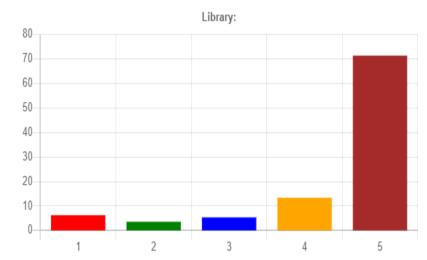
Ans	Total	Percentage
1	9	8.04
2	2	1.79
3	5	4.46
4	14	12.50
5	82	73.21



Q: Library:

All values are in percentage(%)

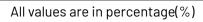


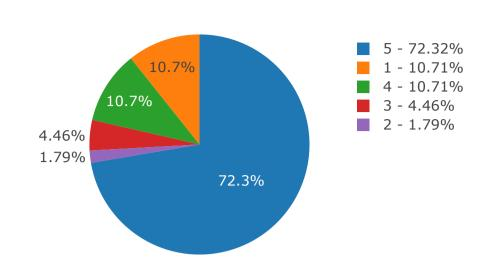


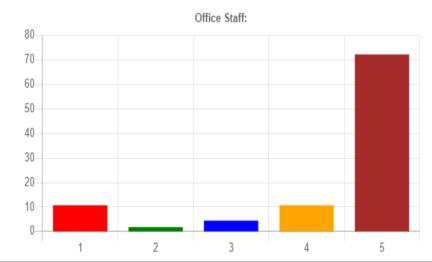
Ans	Total	Percentage
1	7	6.25
2	4	3.57
3	6	5.36
4	15	13.39
5	80	71.43



Q: Office Staff:





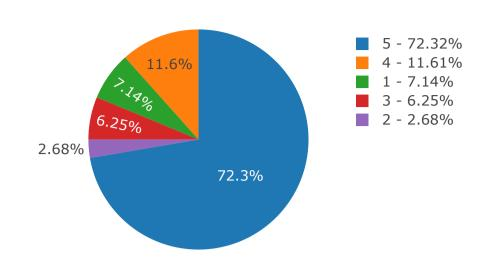


Ans	Total	Percentage
1	12	10.71
2	2	1.79
3	5	4.46
4	12	10.71
5	81	72.32



Q: Hostel Facilities

All values are in percentage(%)



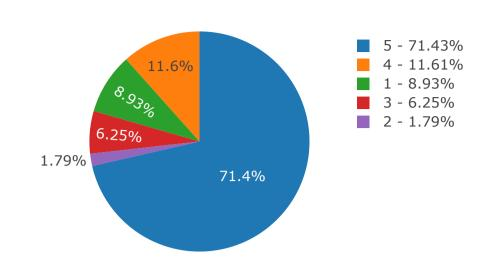


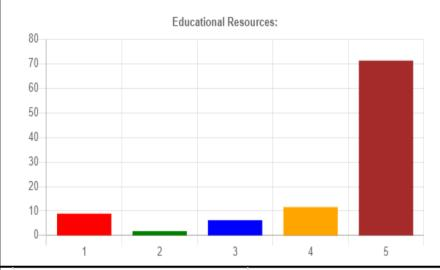
Ans	Total	Percentage
1	8	7.14
2	3	2.68
3	7	6.25
4	13	11.61
5	81	72.32



Q: Educational Resources:

All values are in percentage(%)



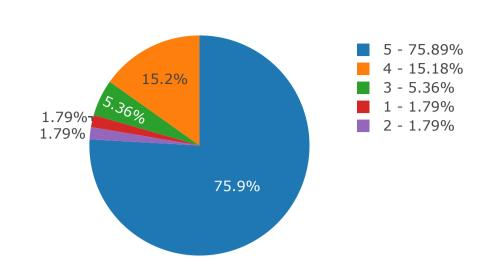


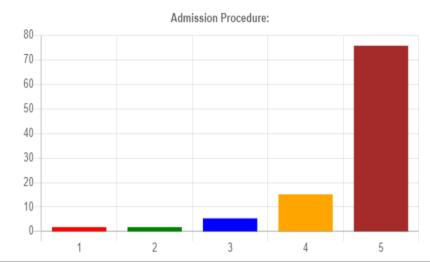
Ans	Total	Percentage
1	10	8.93
2	2	1.79
3	7	6.25
4	13	11.61
5	80	71.43



Q: Admission Procedure:

All values are in percentage(%)



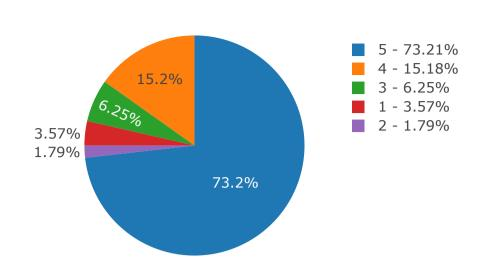


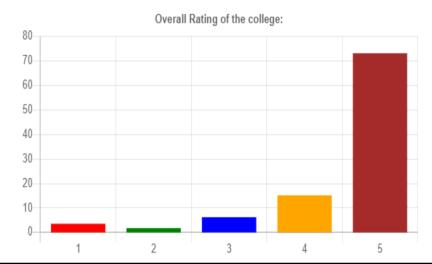
Ans	Total	Percentage
1	2	1.79
2	2	1.79
3	6	5.36
4	17	15.18
5	85	75.89



Q: Overall Rating of the college:

All values are in percentage(%)





Ans	Total	Percentage
1	4	3.57
2	2	1.79
3	7	6.25
4	17	15.18
5	82	73.21



tOugations 5	5	5		4		3		2		1	
Questions A		Per	Ans	Per	Ans	Per	Ans	Per	Ans	Per	
How do you rate the courses that you have learnt in the college in relation to your current job / occupation?	81	72.32%	15	13.39%	6	5.36%	1	0.89%	9	8.04%	
Infrastructure facilities:	83	74.11%	15	13.39%	7	6.25%	1	0.89%	6	5.36%	
Faculty:	85	75.89%	15	13.39%	9	8.04%	1	0.89%	2	1.79%	
4 Canteen Facilities:	82	73.21%	14	12.50%	5	4.46%	2	1.79%	9	8.04%	
Library:	80	71.43%	15	13.39%	6	5.36%	4	3.57%	7	6.25%	
Office Staff:	81	72.32%	12	10.71%	5	4.46%	2	1.79%	12	10.71%	
7 Hostel Facilities	81	72.32%	13	11.61%	7	6.25%	3	2.68%	8	7.14%	
B Educational Resources:	80	71.43%	13	11.61%	7	6.25%	2	1.79%	10	8.93%	
Admission Procedure:	85	75.89%	17	15.18%	6	5.36%	2	1.79%	2	1.79%	

